# **P420** SERIES 4-20 mA ANALOG OUTPUT

### Two wire 4-20 mA Transmitter

The **UniMeasure P420** position transducer provides a 4 to 20 mA output signal using a potentiometric sensor. Since the transmitter is loop powered, an assembled system consists of a power supply, current monitor, and transmitter all connected in series. The P420 is particularly insensitive to electrically noisy environments. Zero and span adjustments allow setting the 4 mA position within the first 30% of total travel and setting the 20 mA position within 80% to 100% of total travel. The devices may be powered by a supply voltage in the range of 9 to 35 VDC and with a total loop resistance per the graph below.

## **SPECIFICATIONS**

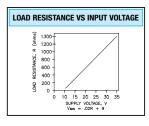
GENERAL	
---------	--

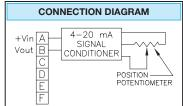
Linearity	
2", 3", 4" & 5" Ranges	±0.30% Full Scale
10", 15", 20" & 25" Ranges	±0.20% Full Scale
All other ranges	±0.15% Full Scale
Repeatability <sup>[1]</sup>	±0.015% Full Scale
Resolution	
Construction	Aluminum Cover & Baseplate
Sensing Device	Precision Potentiometer
Connector	MS3102A-14S-6P
Wire Rope	Ø.016 Stainless Steel
Wire Rope Tension	See Supplemental Data[3], Table 7
Wire Rope Inbound Acceleration	See Supplemental Data[3], Table 7
Weight	
Up to 50"	1.0 lb. (0.45 Kg)
60" & 80"	1.4 lb. (0.63 Kg)
Dimensional Information	See Supplemental Data [3], Fig. 1 & 2

## Options and Accessories ......See Supplemental Data [3] ENVIRONMENTAL

Thermal Coefficient of Sensing Element ±100 PPM/°C max.							
Operating temperature	40°C to +95°C						
Operating humidity	. 95% R.H. max. non-condensing						
Vibration	. 15 G's 0.1 ms max.						
Shock	. 50 G's 0.1 ms max.						
Ingress Protection	. IP-40 (NEMA 1)						

#### **ELECTRICAL**





## FOOTNOTES TO SPECIFICATIONS

- 1. Moving to the same position from the same direction.
- 2. Voltage required at transducer.
- 3. Supplemental Data section located at end of Standard Series pages

## MODEL NUMBER CONFIGURATION

P420-







**WIRE ROPE** 



S ......Ø.016 (0,4 mm) Stainless Steel





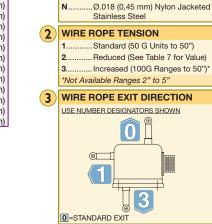



Basic Configuration

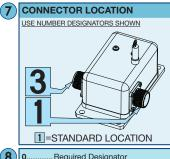
(FOR ALL RANGES)

P420-50-S10-N0S-10C









8 0.....Required Designator
9 ELECTRICAL INTERFACE

C......Mating Connector Included
K.....Mating Connector Omitted\*
T......Terminal Strip

\*Electrical cable with mating connector may be ordered separately as part number 10028-xM where 'x' is the length required in meters.



# STANDARD SERIES





## **ADDITIONAL OPTIONS**

## TABLE 7

	STANDARD SERIES — WIRE ROPE TENSION AND ACCELERATION																			
		PA, PB, P420, P510 SERIES						EP SERIES						V & VP SERIES						
R/	ANGE	WIRE	DARD ROPE SION	STANDARD WIRE ROPE ACCEL	REDI WIRE TEN:	ROPE	REDUCED WIRE ROPE ACCEL	STANDARD WIRE ROPE TENSION		STANDARD WIRE ROPE ACCEL			REDUCED WIRE ROPE ACCEL	STANDARD WIRE ROPE TENSION		WIRE ROPE   WIRE ROPE				REDUCED WIRE ROPE ACCEL
(in)	(mm)	(oz)	(N)	(G's)	(oz)	(N)	(G's)	(oz)	(N)	(G's)	(oz)	(N)	(G's)	(oz)	(N)	(G's)	(oz)	(N)	(G's)	
2	50	34	9.5	>50	16	4.4	28	-	•	_		_	_	34	9.5	33	16	4.4	14	
3	75	24	6.7	>50	14	3.9	16	-	-	_		_	_	24	6.7	30	14	3.9	15	
4	100	24	6.7	>50	11	3.1	12	-	-	_		_	_	24	6.7	36	11	3.1	15	
5	125	34	9.5	>50	8	2.2	7	-	-	_		_	_	34	9.5	33	8	2.2	6	
10	250	34	9.5	>50	16	4.4	28	34	9.5	43	16	4.4	19	34	9.5	33	16	4.4	14	
15	390	24	6.7	>50	14	3.9	16	_	-	_		_	_	24	6.7	30	14	3.9	15	
20	500	24	6.7	>50	11	3.1	12	_	-	_		_	_	24	6.7	36	11	3.1	14	
25	640	34	9.5	>50	8	2.2	7	34	9.5	37	8	2.2	7	34	9.5	33	8	2.2	6	
30	750	24	6.7	>50	14	3.9	16	_	-	_		_	-	24	6.7	30	14	3.9	15	
40	1000	24	6.7	>50	11	3.1	12	_		_		_	-	24	6.7	36	11	3.1	12	
50	1250	34	9.5	>50	8	2.2	7	34	9.5	37	8	2.2	7	34	9.5	33	8	2.2	5	
60	1500	24	6.7	27	7	1.8	2	24	6.7	18	7	1.8	5	24	6.7	27	7	1.8	6	
80	2000	19	5.3	16	5	1.4	2	19	5.3	7	5	1.4	2	19	5.3	16	5	1.4	3	



# STANDARD SERIES SUPPLEMENTAL DATA



## LIFE

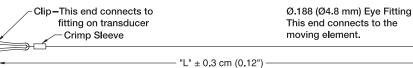
\*With 1K ohm potentiometer, wire rope misalignment 2° maximum at full stroke, relatively dust free environment, and with nylon jacketed wire rope

## **OPTION DESCRIPTIONS**

OPTION	OPTION DESIGNATOR	DESCRIPTION						
Nylon jacketed wire rope	Replaces standard stainless steel wire rope with Ø.018 nylon jacketed rope. Increases wire rope life dramatically but may increase non-line by as much as ±0.05% of full scale.							
Reduced Wire Rope Tension	Reduces the overall tension in the wire rope and increases life. Dynamic response of the transducer is reduced due to the inbound acceleration capability.							
Increased Wire Rope Tension	Increases tension in the wire rope which increases the dynamic response of the transducer. On selected units with range of 50" (1250 mm) or less inbound acceleration capability is 100G's. Wire rope life may be adversely affected by the high tension option.							
Dust wiper	Lubricated wiper strips dust and debris from wire rope as it retracts in case. Adds 0.36" (9 mm) height to wire rope exit location.							
Non-standard potentiometer (applies to PA series only)	3,4	Non-standard potentiometer linearity is as follows:    RANGE   LINEARITY     10" to 25"   ±0.50% of full scale     30" and above   ±0.25% of full scale     Note: This option is subject to potentiometer availability.						
Reversed output	R	Output is at a maximum when wire rope is fully retracted. Output decreases as wire rope is extended. Does not apply to velocity or encoder signal.						
Terminal strip	Т	Replaces connector with a terminal strip.						

### 10067 - AUXILIARY WIRE ROPE EXTENSION KIT

The auxiliary wire rope extension may be used to facilitate mounting the transducer remotely from the measurement point. The clip on the extension attaches to the eye fitting on the transducer. The eye fitting on the opposite end, which is identical to the fitting on the transducer, mounts to the moving element. The extension kit is also available with the clip end unterminated for situations where it is more convenient to size the wire rope length during installation. Clip and crimp fitting are included with the unterminated version.





## REPLACEMENT WIRE ROPE KITS

The replacement Wire Rope Kit includes a new wire rope with all end terminations, wire rope guide, felt dust wiper where applicable and installation instructions. To order, replace 'xx' in the part number with the applicable measurement range in inches.

**10107-xx** Replacement Wire Rope Kit—Standard Ø.016" Stainless Steel Wire Rope.

**10108-xx** Replacement Wire Rope Kit—Ø.018" Nylon Jacketed Stainless Steel Wire Rope.

10127-xx Replacement Wire Rope Kit—Standard Ø.016" Stainless Steel Wire Rope with Dust Wiper.

10128-xx Replacement Wire Rope Kit—Ø.018" Nylon Jacketed Stainless Steel Wire Rope with Dust Wiper.



## **DIMENSIONAL INFORMATION**

