### PB SERIES BRIDGE CIRCUIT VOLTAGE OUTPUT

### Analog absolute positioning

The **UniMeasure PB Series** transducer includes a sensing potentiometer in a bridge circuit with adjustable zero and span controls. The completely passive circuit gives a maximum output voltage at maximum span setting of approximately 18% of the input voltage. The span adjustment allows for easy interface to a bridge amplifier. With zero position adjustable to anywhere within the total range of the transducer, voltage output is positive when extending the cable from the selected zero position and is negative when retracting from zero.

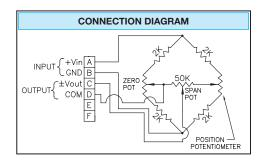
### **SPECIFICATIONS**

G	Εľ	ΝE	RA	١L

Linearity	
2", 3", 4" & 5" Ranges	±0.25% Full Scale
10", 15", 20" & 25" Ranges	±0.15% Full Scale
All other ranges	±0.10% Full Scale
Repeatability <sup>[1]</sup>	±0.015% Full Scale
Resolution	
Construction	Aluminum Cover & Baseplate
Sensing Device	
Connector	
Wire Rope	
Wire Rope Tension	
Wire Rope Inbound Acceleration	See Supplemental Data <sup>[2]</sup> , Table 7
Weight	
Up to 50"	` ",
60" & 80"	1.4 lb. (0.63 Kg)
Dimensional Information	
Options and Accessories	See Supplemental Data [2]
ELECTRICAL	
Input Impedance	
Output Impedance	1.25K $\Omega$ at max span setting

#### **ENVIRONMENTAL**

Thermal Coefficient of Sensing Element	±100 PPM/°C max.
Operating temperature	40°C to +95°C
Operating humidity	95% R.H. max. non-condensing
Vibration	15 G's 0.1 ms max.
Shock	50 G's 0.1 ms max.
Ingress Protection	IP-40 (NEMA 1)



**FOOTNOTES TO SPECIFICATIONS** 

1. Moving to the same position from the same direction.

2. Supplemental Data section locate at end of Standard Series pages.

### MODEL NUMBER CONFIGURATION

F











WIRE ROPE

Output Voltage...... User adjustable to a maximum of



S ......Ø.016 (0,4 mm) Stainless Steel

18% of Input Voltage



14.4KΩ @ 51% max. span setting



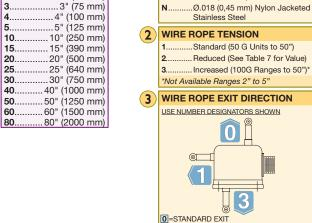



2

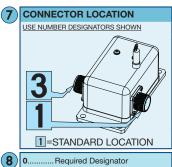
Basic Configuration (FOR ALL RANGES)

PB-50-S10-N0S-10C

() RANGE 2.....2" (50 mm) **3**......3" (75 mm) ......4" (100 mm) .....5" (125 mm) ...... 10" (250 mm) ........... 15" (390 mm) ......20" (500 mm) .....25" (640 mm) ......30" (750 mm) ......40" (1000 mm) **50**......50" (1250 mm)







**ELECTRICAL INTERFACE** 

C..... Mating Connector Included ..... Mating Connector Omitted\* T ..... Terminal Strip

\*Electrical cable with mating connector may be ordered separately as part number 10028-xM where 'x' is the length required

Herbertek www.herbertek.se info@herbertek.se www.herbertek.se +46-18 590510

## **STANDARD** SERIES





### **ADDITIONAL OPTIONS**

### TABLE 7

STANDARD SERIES — WIRE ROPE TENSION AND ACCELERATION																	
	PA, PB, P420, P510 SERIES					EP SERIES				V & VP SERIES							
K/	NGE	WIRE ROPE   WIRE ROPE   WIRE ROPE   WIRE RO		REDUCED WIRE ROPE ACCEL	STANDARD STANDARD REDUCED REDUCED WIRE ROPE WIRE ROPE TENSION ACCEL TENSION ACCEL				STANDARD STANDARD WIRE ROPE WIRE ROPE TENSION ACCEL		REDUCED WIRE ROPE TENSION		REDUCED WIRE ROPE ACCEL				
(in)	(mm)	(oz)	(N)	(G's)	(oz)	(N)	(G's)	(oz) (N)	(G's)	(oz) (N)	(G's)	(oz)	(N)	(G's)	(oz)	(N)	(G's)
2	50	34	9.5	>50	16	4.4	28	-	_	_	-	34	9.5	33	16	4.4	14
3	75	24	6.7	>50	14	3.9	16	_	_	_	-	24	6.7	30	14	3.9	15
4	100	24	6.7	>50	11	3.1	12	_	_	_	-	24	6.7	36	11	3.1	15
5	125	34	9.5	>50	8	2.2	7	-	-	-	-	34	9.5	33	8	2.2	6
10	250	34	9.5	>50	16	4.4	28	34 9.5	43	16 4.4	19	34	9.5	33	16	4.4	14
15	390	24	6.7	>50	14	3.9	16	_	_	_	-	24	6.7	30	14	3.9	15
20	500	24	6.7	>50	11	3.1	12	_	_	_	-	24	6.7	36	11	3.1	14
25	640	34	9.5	>50	8	2.2	7	34 9.5	37	8 2.2	7	34	9.5	33	8	2.2	6
30	750	24	6.7	>50	14	3.9	16	_	_	_	-	24	6.7	30	14	3.9	15
40	1000	24	6.7	>50	11	3.1	12	-	_	-	-	24	6.7	36	11	3.1	12
50	1250	34	9.5	>50	8	2.2	7	34 9.5	37	8 2.2	7	34	9.5	33	8	2.2	5
60	1500	24	6.7	27	7	1.8	2	24 6.7	18	7 1.8	5	24	6.7	27	7	1.8	6
80	2000	19	5.3	16	5	1.4	2	19 5.3	7	5 1.4	2	19	5.3	16	5	1.4	3



# STANDARD SERIES SUPPLEMENTAL DATA



### LIFE

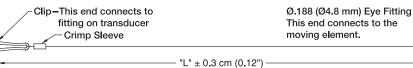
\*With 1K ohm potentiometer, wire rope misalignment 2° maximum at full stroke, relatively dust free environment, and with nylon jacketed wire rope

### **OPTION DESCRIPTIONS**

OPTION	OPTION DESIGNATOR	DESCRIPTION					
Nylon jacketed wire rope	N	Replaces standard stainless steel wire rope with Ø.018 nylon jacketed wire rope. Increases wire rope life dramatically but may increase non-linearity by as much as ±0.05% of full scale.					
Reduced Wire Rope Tension	Reduces the overall tension in the wire rope and increases wire life. Dynamic response of the transducer is reduced due to the recinbound acceleration capability.						
Increased Wire Rope Tension	Increases tension in the wire rope which increases the dynamic response of the transducer. On selected units with range of 50" (1250 mm) or less, inbound acceleration capability is 100G's. Wire rope life may be adversely affected by the high tension option.						
Dust wiper	Lubricated wiper strips dust and debris from wire rope as it retracts i case. Adds 0.36" (9 mm) height to wire rope exit location.						
Non-standard potentiometer (applies to PA series only)	3,4	Non-standard potentiometer linearity is as follows:    RANGE   LINEARITY     10" to 25"   ±0.50% of full scale     30" and above   ±0.25% of full scale     Note: This option is subject to potentiometer availability.					
Reversed output	R	Output is at a maximum when wire rope is fully retracted. Output decreases as wire rope is extended. Does not apply to velocity or encoder signal.					
Terminal strip	Т	Replaces connector with a terminal strip.					

#### 10067 - AUXILIARY WIRE ROPE EXTENSION KIT

The auxiliary wire rope extension may be used to facilitate mounting the transducer remotely from the measurement point. The clip on the extension attaches to the eye fitting on the transducer. The eye fitting on the opposite end, which is identical to the fitting on the transducer, mounts to the moving element. The extension kit is also available with the clip end unterminated for situations where it is more convenient to size the wire rope length during installation. Clip and crimp fitting are included with the unterminated version.





### REPLACEMENT WIRE ROPE KITS

The replacement Wire Rope Kit includes a new wire rope with all end terminations, wire rope guide, felt dust wiper where applicable and installation instructions. To order, replace 'xx' in the part number with the applicable measurement range in inches.

**10107-xx** Replacement Wire Rope Kit—Standard Ø.016" Stainless Steel Wire Rope.

**10108-xx** Replacement Wire Rope Kit—Ø.018" Nylon Jacketed Stainless Steel Wire Rope.

10127-xx Replacement Wire Rope Kit—Standard Ø.016" Stainless Steel Wire Rope with Dust Wiper.

10128-xx Replacement Wire Rope Kit—Ø.018" Nylon Jacketed Stainless Steel Wire Rope with Dust Wiper.



### **DIMENSIONAL INFORMATION**

